

Economic and Social Council

Distr.: General 27 November 2012

Original: English

Economic Commission for Europe

Inland Transport Committee

Working Party on Customs Questions affecting Transport

133rd session

Geneva, 5–8 February 2012 Item 9 (c) (v) of the provisional agenda Customs Convention on the International Transport of Goods under Cover of TIR Carnets (TIR Convention, 1975): Application of the Convention – Vehicles with sliding sheets

Vehicles and containers with sliding sheets

Submitted by the International Association of the Body and Trailer Building Industry

I. Introduction

- Working its 131st session, the Party considered ECE/TRANS/WP.30/2012/6 submitted by the International Association of the Body and Trailer Building Industry (CLCCR), containing amendment proposals in order to add to the TIR Convention a new design of a vehicle with sliding sheets, updating the TIR Convention with important technical progress. Given the highly technical nature of this issue, WP.30 invited delegations to discuss these proposals with national experts and report back to the Working Party (ECE/TRANS/WP.30/262, para. 34). At its 132nd session, the Working Party continued its considerations of the underlying amendment proposals on the basis of a revised document by CLCCR (ECE/TRANS/WP.30/2012/6/Rev.1) and decided to revert to this issue at the 133rd session (ECE/TRANS/WP.30/264, para. 37).
- 2. The present document contains the latest version of the amendment proposals by CLCCR which are now covering not only road vehicles (Annex 2 to the TIR Convention) but also containers with sliding sheets (Annex 7). The modifications to the current text of the TIR Convention are marked **in bold**.

II. Amendment proposals

3. In Annex 2, Article 4, paragraph 1, amend to read:

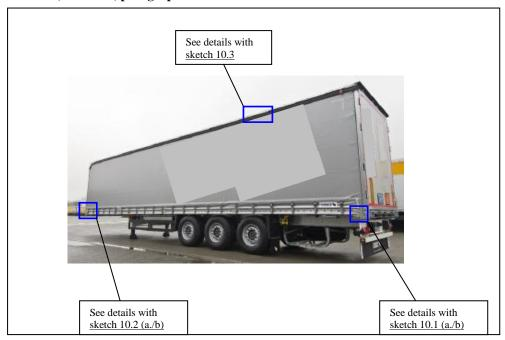
"Where applicable, the provisions of Articles 1, 2 and 3 of these Regulations shall apply to vehicles with sliding sheets. In addition, these vehicles shall conform to the provisions of either paragraph 2 or paragraph 3 of this Article".

- 4. In Annex 2, Article 4, add a paragraph 3 to read:
- "3. The sliding sheets, and sliding roof, floor, doors and all other constituent parts of the load compartment shall fulfil either the requirements in Article 3, paragraphs 6, 8, 9 and 11 of these Regulations or the requirements set out in (i) to (vii) below.
- (i) The sliding sheets, sliding roof, floor, doors and all other constituent parts of the load compartment shall be assembled in such a way that they cannot be opened or closed without leaving obvious traces.
- (ii) The sliding sheet shall overlap the solid parts of the vehicle roof, unless the system of construction of the vehicle in itself prevents all access to the load compartment already, by at least 1/4 of the actual distance between the centres of the sliding sheet roller system. The sheet shall overlap the solid parts at the bottom of the vehicle by at least 50 mm. The horizontal opening between the sheet and the solid parts of the load compartment may not exceed 10 mm measured perpendicular to the longitudinal axis of the vehicle at any place when the load compartment is secured and sealed for Customs purposes.
- (iii) The sliding roof curtain shall overlap the solid part of the roof at the side of the vehicle, so that the roof curtain cannot be pulled over the top edge of the upper cantrail. In the hemline of the roof curtain a pre-stressed steel rope shall be inserted in such a way that it cannot be removed and re-inserted without leaving obvious traces. The roof curtain shall be secured to the sliding carriage in such a way that it can not be removed and re-secured without leaving obvious traces. The system is described in sketch No. 10.3 appended to these Regulations.
- (iv) The sliding sheet guidance and other movable parts shall be assembled in such a way that when closed, and Customs sealed, doors and other movable parts cannot be opened or closed from the outside without leaving obvious traces. The sliding sheet guidance and other movable parts shall be assembled in such a way that it is impossible to gain access to the load compartment without leaving obvious traces. The system is described in sketch No. 9 and No. 10 appended to these Regulations.
- (v) The sliding sheet shall be secured to the solid parts of the vehicle by metal rings to the vehicle and eyelets let into the edge of the sheet, unless the system of construction of the vehicle in itself prevents all access to the load compartment already. The horizontal distance between the rings, if used for Customs purposes, on the solid parts of the vehicle shall not exceed 200 mm. The space may, however, be greater but shall not exceed 300 mm between the rings on either side of the upright if the construction of the vehicle and the sheets is such as preventing all access to the load compartment. In any case, the conditions laid down in (ii) above shall be complied with.
- (vi) The distance between the centres of the roller systems shall not exceed 600 mm.
- (vii) The fastenings used to secure the sheets to the solid parts of the vehicle shall fulfil the requirements in Article 3, paragraph 9 of these Regulations.''

5. After Sketch No 9, add the following sketches:

Sketch No. 10

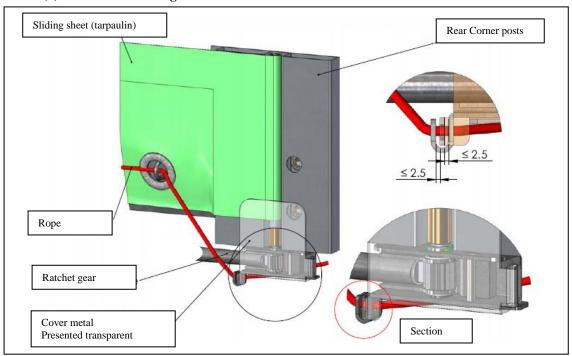
This sketch shows an example of a vehicle and of important points described within Annex 2, Article 4, paragraph 3.



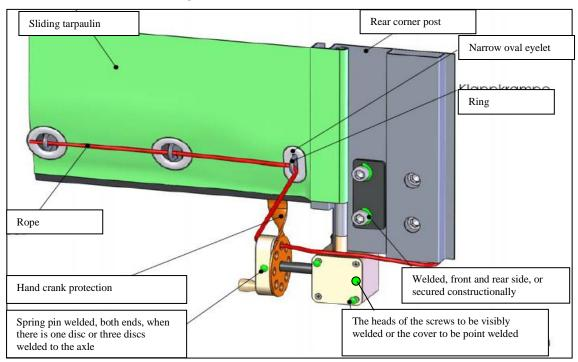
Sketch No. 10.1

To tighten the tarpaulin in the horizontal direction, a ratchet gear is used (normally on the rear end of the vehicle). This sketch shows two examples (a) and (b) how the ratchet or gearbox may be secured.

(a) Ratchet securing



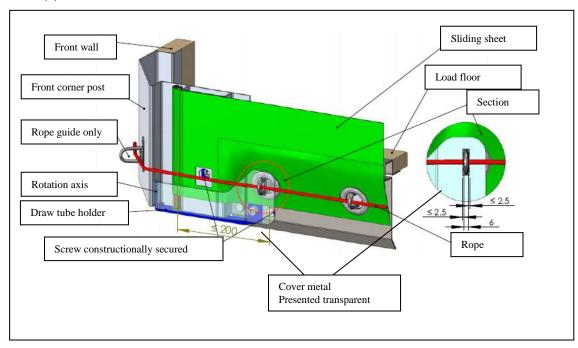
(b) Gearbox securing

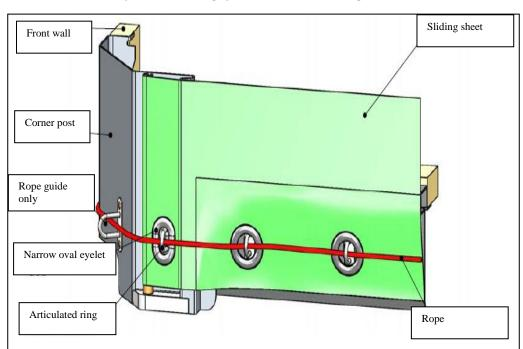


Sketch No.10.2

To fix the tarpaulin on the other side (normally to the front of the vehicles) the following systems (a) or (b) may be used.

(a) Cover metal

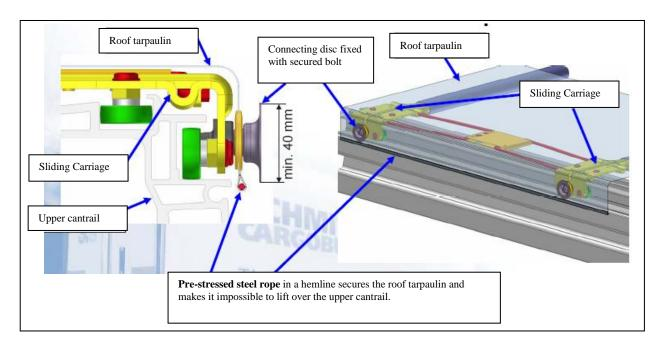




(b) Narrow oval eyelet, anti lifting system for the tensioning tube

Sketch 10.3

The custom security of the sliding roof is guaranteed if a pre-stressed steel rope, embedded in a hemline, is fixed. This steel rope is fixed to the front and rear of the vehicle. The tractive force as well as the connecting disc on each sliding carriage, makes it impossible to lift up the hemline with the steel rope above the upper cantrail.



6. In Annex 7- Part I, Article 5, paragraph 1, amend to read:

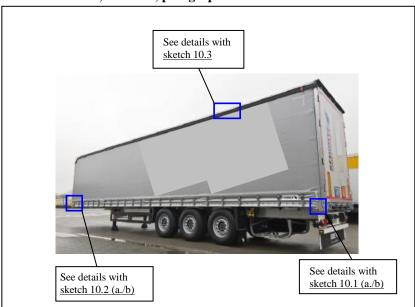
"Where applicable, the provisions of Articles 1, 2, 3 and 4 of these Regulations shall apply to containers with sliding sheets. In addition, these containers shall conform to the provisions of either paragraph 2 or paragraph 3 of this Article."

- 7. In Annex 7 Part I, Article 5, add a paragraph 3 to read:
- "3. The sliding sheets, sliding roof, floor, doors and all other constituent parts of the container shall fulfil either the requirements in Article 4, paragraphs 6, 8, 9 and 11 of these Regulations or the requirements set out in (i) to (vii) below.
- (i) The sliding sheets, sliding roof, floor, doors and all other constituent parts of the container shall be assembled in such a way that they cannot be opened or closed without leaving obvious traces.
- (ii) The sliding sheet shall overlap the solid parts of the container roof, unless the system of construction of the container in itself prevents all access to the container already, by at least ½ of the actual distance between the centres of the sliding sheet roller system. The sheet shall overlap the solid parts at the bottom of the container by at least 50 mm. The horizontal opening between the sheet and the solid parts of the container may not exceed 10 mm measured perpendicular to the longitudinal axis of the container at any place when the container is secured and sealed for Customs purposes.
- (iii) The sliding roof curtain shall overlap the solid part of the roof at the side of the container, so that the roof curtain cannot be pulled over the top edge of the upper cantrail. In the hemline of the roof curtain a pre-stressed steel rope shall be inserted in such a way that it cannot be removed and re-inserted without leaving obvious traces. The roof curtain shall be secured to the sliding carriage in such a way that it can not be removed and re-secured without leaving obvious traces. The system is described in sketch No. 10.3 appended to these Regulations.
- (iv) The sliding sheet guidance and other movable parts shall be assembled in such a way that when closed and Customs sealed, doors and other movable parts cannot be opened or closed from the outside without leaving obvious traces. The sliding sheet guidance and other movable parts shall be assembled in such a way that it is impossible to gain access to the load compartment without leaving obvious traces. The system is described in sketch No. 9 and No. 10 appended to these Regulations.
- (v) The sliding sheet shall be secured to the solid parts of the container by metal rings on the container and eyelets let into the edge of the sheet, unless the system of construction of the container in itself prevents all access to the container already. The horizontal distance between the rings, if used for Customs purposes, on the solid parts of the container shall not exceed 200 mm. The space may, however, be greater but shall not exceed 300 mm between the rings on either side of the upright if the construction of the container and the sheets is such as preventing all access to the container. In any case, the conditions laid down in (ii) above shall be complied with.
- (vi) The distance between the centres of the roller systems shall not exceed 600 mm.
- (vii) The fastenings used to secure the sheets to the solid parts of the container shall fulfil the requirements in Article 4, paragraph 9 of these Regulations."

8. After Sketch No 9, add the following sketches:

Sketch No. 10

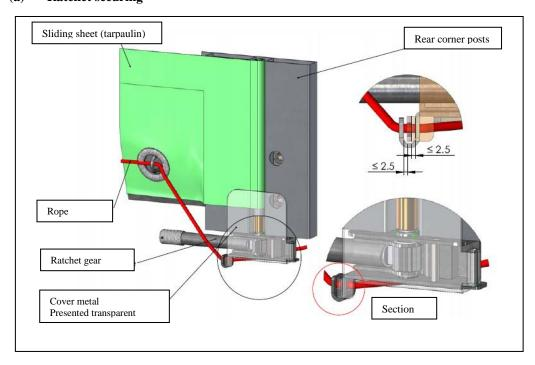
This sketch shows an example of a container and of important points described within Annex 7 – Part I, Article 5, paragraph 3.



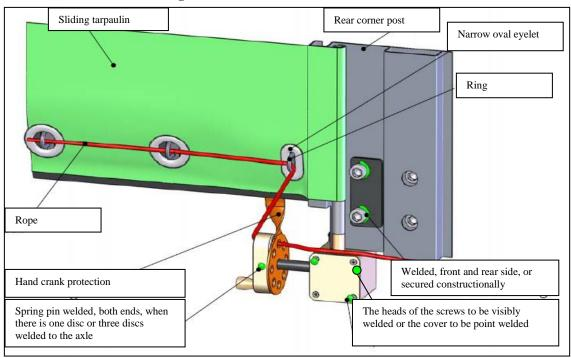
Sketch No. 10.1

To tighten the tarpaulin in the horizontal direction, a ratchet gear is used (normally on the rear end of the container). This sketch shows two examples (a) and (b) how the ratchet or gearbox may be secured.

(a) Ratchet securing



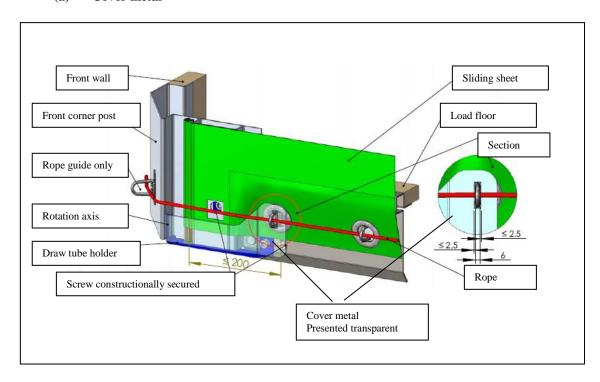
(b) Gearbox securing

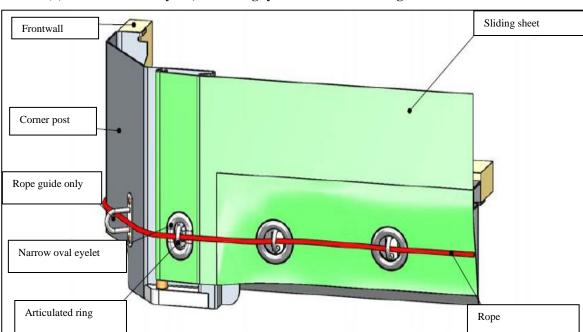


Sketch No.10.2

To fix the tarpaulin on the other side (normally to the front of the containers) the following systems (a. or b.) may be used.

(a) Cover metal

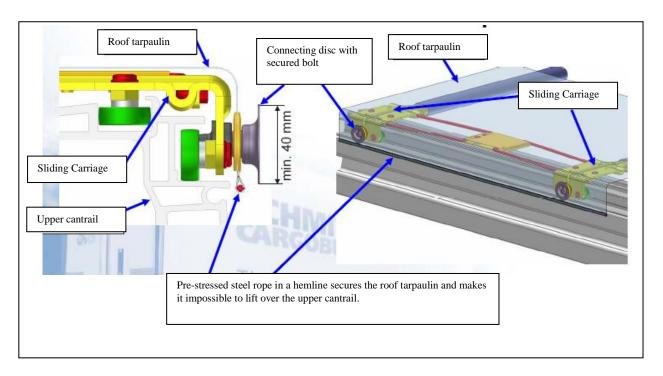




(b) Narrow oval eyelet, anti lifting system for the tensioning tube

Sketch 10.3

The custom security of the sliding roof is guaranteed if a pre-stressed steel rope, embedded in a hemline, is fixed. This steel rope is fixed to the front and rear of the container. The tractive force as well as the connecting disc on each sliding carriage, makes it impossible to lift up the hemline with the steel rope above the upper cantrail.



III. Justification

9. Since vehicles and containers with sliding sheets have been added to the TIR handbook, important technical progress has been made. Today, vehicles and containers with sliding sheets and a sliding roof have been developed so as to be totally Customs secure. The changes in Annex 2, Article 4 and Annex 7, Article 5 and the sketches above provide the details of such a vehicle and container in a way that Customs officers can easily recognise vehicles that can be customs sealed for TIR transport.