Distr.: General 29 January 2014

English only

Economic Commission for Europe

Inland Transport Committee

Working Party on Customs Questions affecting Transport

136th session Geneva, 4–7 February 2014 Item 8 (b) (ii) of the provisional agenda Customs Convention on the International Transport of Goods under Cover of TIR Carnets (TIR Convention, 1975): Revision of the Convention – Amendment proposals for the Convention: vehicles with sliding sheets

Vehicle with sliding sheets

Comments on revised amendment proposals to Annexes 2 and 7 of the Convention

Submitted by the International Association of the Body and Trailer Building Industry (CLCCR)

1. In Annex, the secretariat reproduces a proposal from CLCCR to amend document ECE/TRANS/WP.30/2012/6/Rev.4 in order to meet the concerns made by the State Customs Committee of the Republic of Belarus on the revised proposals to amend Annexes 2 and 7 of the Convention (Informal document WP.30 (2014) No. 2).

2. The parts of the text which have been amended, are indicated by a line in the right margin.



Annex

This informal document replaces ECE/TRANS/WP30/2012/6/Rev.4

Vehicle with sliding sheets

Submitted by the International Association of the Body and Trailer Building Industry (CLCCR)

I. Introduction

1. The text reproduced below was submitted by the expert from the International Association of the Body and Trailer Building Industry (CLCCR) in order to add to the TIR handbook a further design of a vehicle with sliding sheets, updating the TIR handbook with important technical progress.

2. The proposed modifications are marked in bold and strikethrough.

II. Amendment proposals

3. Annex 2, Article 4, paragraph 2, point (i) amend to read:

(i) The sliding sheets, floor, doors and all other constituent parts of the load compartment shall be assembled in such a way that they cannot be opened or closed either by means of devices which cannot be removed and replaced from the outside without leaving obvious traces, or by such methods as will produce a structure which cannot be modified without leaving obvious traces.

4. Annex 2, Article 4, paragraph 2, point (iii) amend to read:

(iii) The sliding sheet guidance, **sliding sheet tension devices** and other movable parts shall be assembled in such a way that when closed, and Customs sealed, doors and other movable parts cannot be opened or closed from the outside without leaving obvious traces. The sliding sheet guidance, **sliding sheet tension devices** and other movable parts shall be assembled in such a way that it is impossible to gain access to the load compartment without leaving obvious traces. The system is described in sketch No. 9 appended to these Regulations.

5. In Annex 2, after Article 4 add a new Article 5 to read:

Article 5

Vehicles with a sliding roof

1. Where applicable, the provisions of Articles 1, 2, 3 and 4 of these Regulations shall apply to vehicles with a sliding roof. In addition, these vehicles shall conform to the provisions of this Article.

2. The sliding roof shall fulfil requirements set out in (i) to (iii) below.

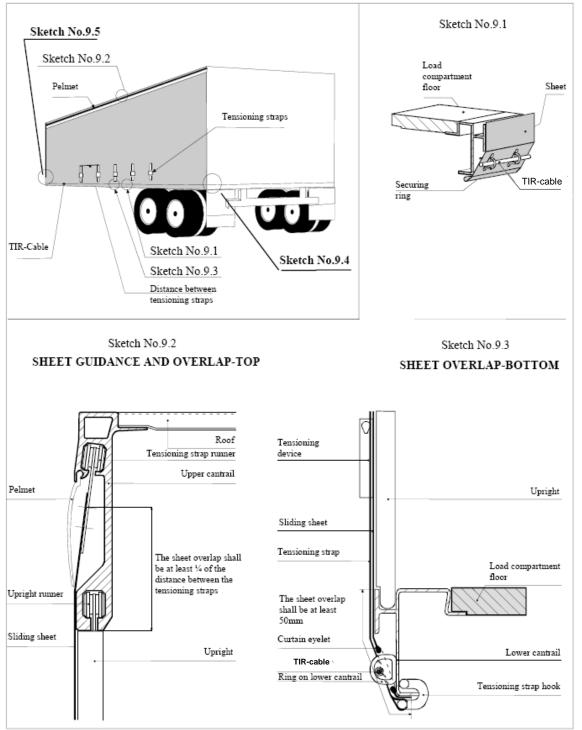
(i) The sliding roof shall be assembled either by means of devices which cannot be removed and replaced from the outside without leaving obvious traces, or

by such methods as will produce a structure which cannot be modified without leaving obvious traces.

(ii) The sliding roof curtain shall overlap with the solid part of the roof at the side of the vehicle, so that the roof curtain cannot be pulled over the top edge of the upper cantrail. In the hemline of the roof curtain, a pre-stressed <u>fastening</u> steel rope shall be inserted in such a way that it cannot be removed and re-inserted without leaving obvious traces. The roof curtain shall be secured to the sliding carriage in such a way that it cannot be removed and re-secured without leaving obvious traces. The system is described in sketch No. 10 appended to these Regulations.

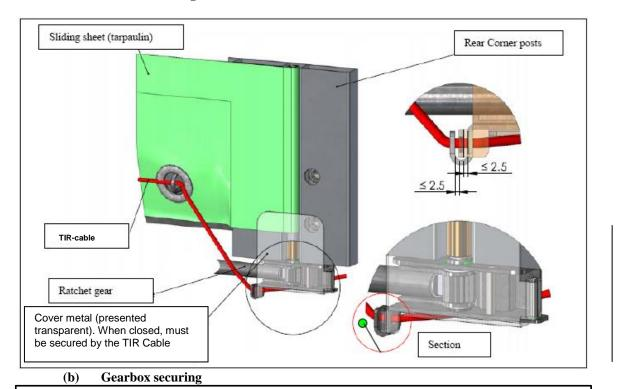
(iii) The sliding roof guidance and other movable parts shall be assembled in such a way that when closed, and Customs sealed the roof cannot be opened or closed from the outside without leaving obvious traces. The sliding roof guidance and other movable parts shall be assembled in such a way that when the roof closed it is impossible to gain access to the load compartment without leaving obvious traces. Such a system is described in sketch No. 10 appended to these Regulations. 6. Amend Sketch No. 9 as follows:

Sketch No. 9

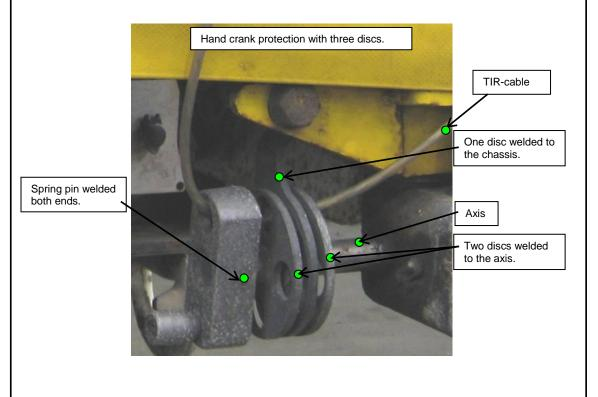


EXAMPLE OF A CONSTRUCTION OF A VEHICLE WITH SLIDING SHEETS

To tighten the sliding sheets in the horizontal direction, a ratchet gear is used (normally on the rear end of the vehicle). This sketch shows two examples (a) and (b) how the ratchet or gearbox may be secured.

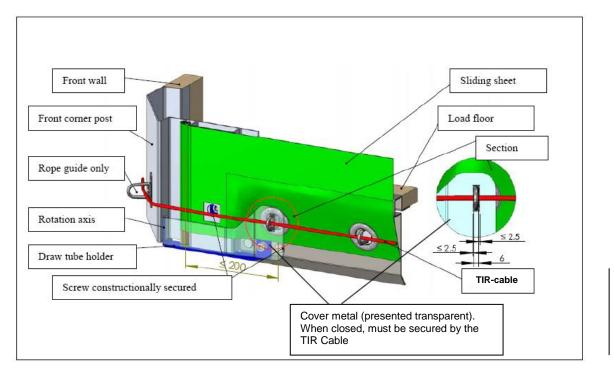


(a) Ratchet securing

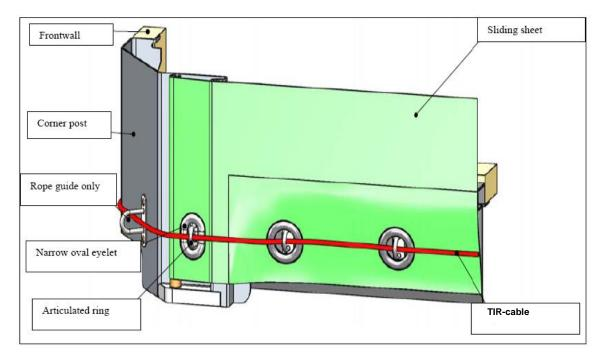


To fix the tarpaulin on the other side (normally to the front of the vehicle) the following systems (a) or (b) may be used.

(a) Cover metal



(b) Narrow oval eyelet, anti-lifting system for the tensioning tube

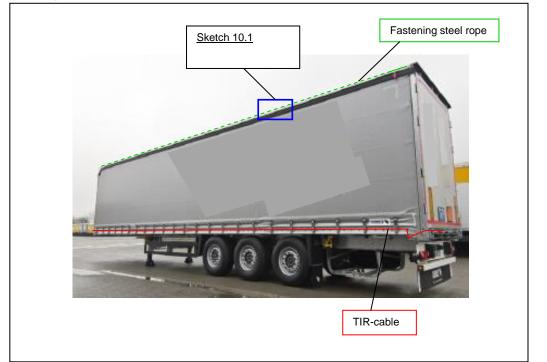


7. After Sketch No. 9, add a new Sketch No. 10:

Sketch No. 10

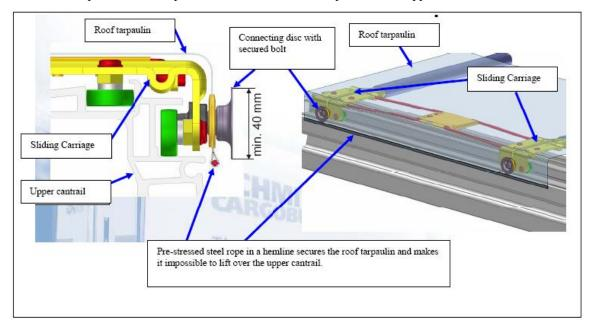
EXAMPLE OF A CONSTRUCTION OF A VEHICLE WITH A SLIDING ROOF

This sketch shows an example of a vehicle and of important points described within Annex 2, Article 5.



Sketch No. 10.1

The Customs security of the sliding roof is guaranteed if a pre-stressed **fastening** steel rope, embedded in a hemline, is fixed. This steel rope is fixed to the front and rear of the **body** container. The tractive force as well as the connecting disc on each sliding carriage, makes it impossible to lift up the hemline with the steel rope above the upper cantrail.



8. Annex 7, Part I, Article 5, paragraph 2, point (i) amend to read:

(i) The sliding sheets, floor, doors and all other constituent parts of the container load compartment roof shall be assembled in such a way that they cannot be opened or closed either by means of devices which cannot be removed and replaced from the outside without leaving obvious traces, or by such methods as will produce a structure which cannot be modified without leaving obvious traces.

9. Annex 7, Article 5, paragraph 2, point (iii) amend to read:

(iii) The sliding sheet guidance, sliding sheet tension devices and other movable parts shall be assembled in such a way that when closed, and Customs sealed, doors and other movable parts cannot be opened or closed from the outside without leaving obvious traces. The sliding sheet guidance, sliding sheet tension devices and other movable parts shall be assembled in such a way that it is impossible to gain access to the container without leaving obvious traces. The system is described in sketch No. 9 appended to these Regulations.

10. In Annex 7, after Article 5 add a new Article 6 to read:

Article 6

Containers with a sliding roof

1. Where applicable, the provisions of Articles 1, 2, 3, 4 and 5 of these Regulations shall apply to containers with a sliding roof. In addition, these containers shall conform to the provisions of this Article.

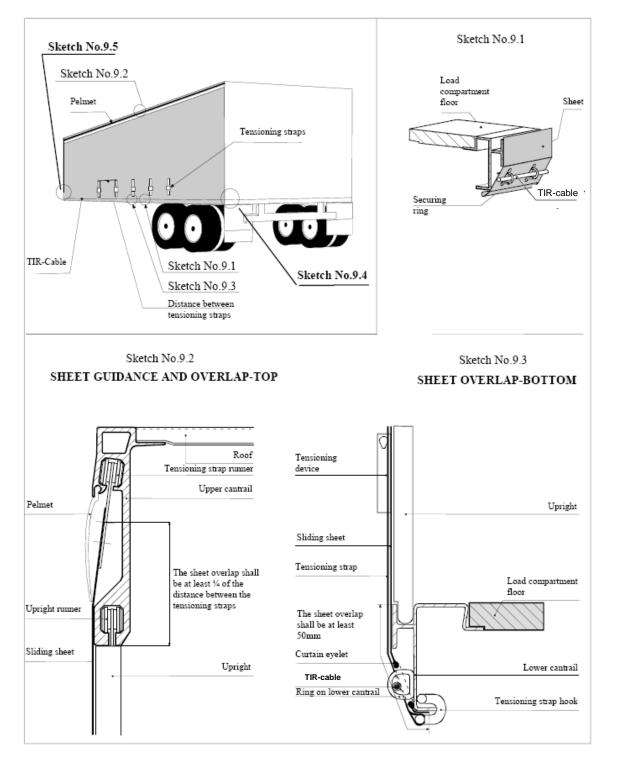
2. The sliding roof shall fulfil requirements set out in (i) to (iii) below.

(i) The sliding roof shall be assembled either by means of devices which cannot be removed and replaced from the outside without leaving obvious traces, or by such methods as will produce a structure which cannot be modified without leaving obvious traces.

(ii) The sliding roof curtain shall overlap with the solid part of the roof at the side of the containers, so that the roof curtain cannot be pulled over the top edge of the upper cantrail. In the hemline of the roof curtain, a pre-stressed steel rope shall be inserted in such a way that it cannot be removed and re-inserted without leaving obvious traces. The roof curtain shall be secured to the sliding carriage in such a way that it cannot be removed and re-secured without leaving obvious traces. The system is described in sketch No. 10 appended to these Regulations.

(iii) The sliding roof guidance and other movable parts shall be assembled in such a way that when closed, and Customs sealed the roof cannot be opened or closed from the outside without leaving obvious traces. The sliding roof guidance and other movable parts shall be assembled in such a way that when the roof closed it is impossible to gain access to the load compartment without leaving obvious traces. Such a system is described in sketch No. 10 appended to these Regulations. 11. Amend Sketch No. 9 to Annex 7 –Part I,

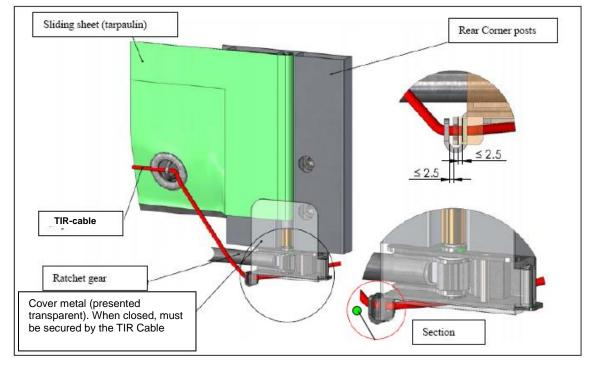
Sketch No. 9



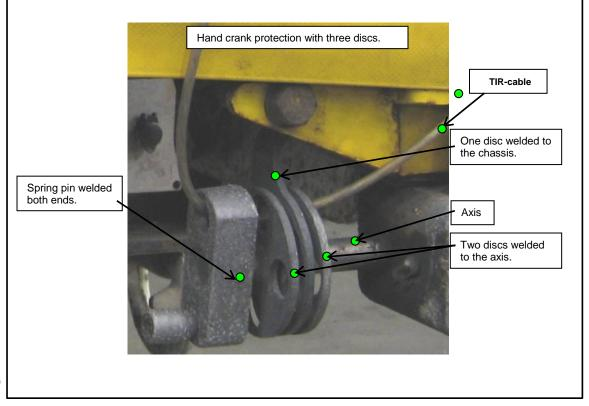
EXAMPLE OF A CONSTRUCTION OF A CONTAINER WITH SLIDING SHEETS

To tighten the sliding sheets in the horizontal direction, a ratchet gear is used (normally on the rear end of the vehicle container). This sketch shows two examples (a) and (b) of how the ratchet or gearbox may be secured.

(a) Ratchet securing

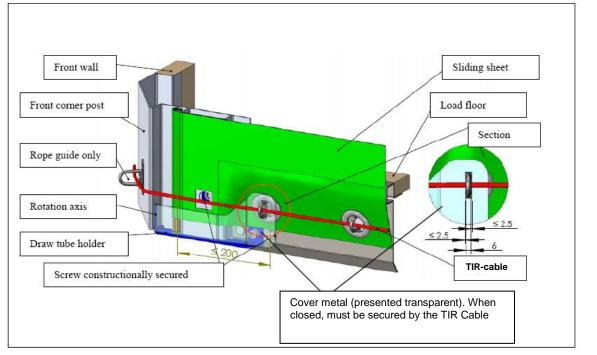


(b) Gearbox securing



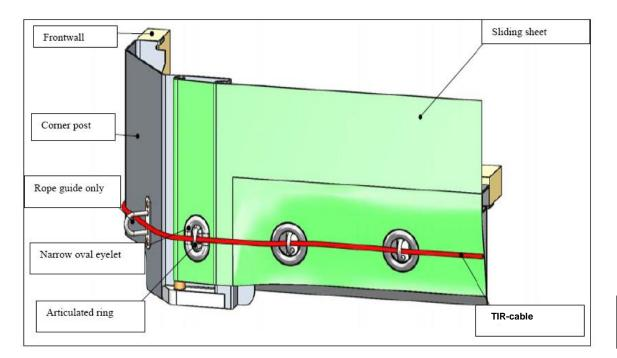
10

To fix the tarpaulin on the other side (normally to the front of the container) the following systems (a) or (b) may be used.



(a) Cover metal

(b) Narrow oval eyelet, anti-lifting system for the tensioning tube

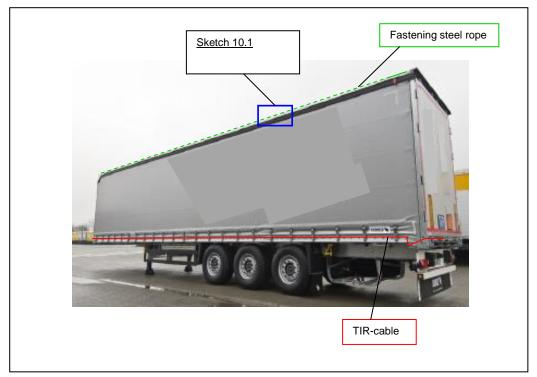


12. After Sketch No. 9 add a new Sketch No. 10:

Sketch No. 10

EXAMPLE OF A CONSTRUCTION OF A CONTAINER WITH A SLIDING ROOF

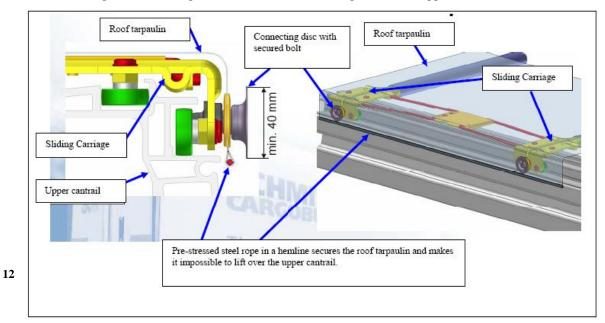
This sketch shows an example of a container and of important points described within Annex 2, Article 5.



Sketch No. 10.1

EXAMPLE OF A CONSTRUCTION OF A SLIDING ROOF

The Customs security of the sliding roof is guaranteed if a pre-stressed **fastening** steel rope, embedded in a hemline, is fixed. This steel rope is fixed to the front and rear of the container. The tractive force as well as the connecting disc on each sliding carriage, makes it impossible to lift up the hemline with the steel rope above the upper cantrail.



III. Justification

13. Since vehicles and containers with sliding sheets have been added to the TIR Convention, important technical progress has been made. Today, vehicles and containers with sliding sheets and a sliding roof have been developed so as to be totally Customs secure. The changes to Annexes 2 and 7 as well as the sketches above provide the details of such a vehicle and container in a way that Customs officers can easily recognize vehicles that can be Customs sealed for TIR transport.

At the 134th session of WP30 document ECE/TRANS/WP.30/2012/6/Rev.3 from the Secretariat was discussed and was amended. This proposal is that proposal from the Secretariat as amended at WP30.