12 September 2008

AGREEMENT

CONCERNING THE ADOPTION OF UNIFORM TECHNICAL PRESCRIPTIONS FOR WHEELED VEHICLES, EQUIPMENT AND PARTS WHICH CAN BE FITTED AND/OR BE USED ON WHEELED VEHICLES AND THE CONDITIONS FOR RECIPROCAL RECOGNITION OF APPROVALS GRANTED ON THE BASIS OF THESE PRESCRIPTIONS */

(Revision 2, including the amendments which entered into force on 16 October 1995)

Addendum 86: Regulation No. 87

Revision 2

Incorporating all valid text up to:

Supplement 6 to the original version of the Regulation - Date of entry into force: 27 February 2004 Corrigendum 1 to supplement 6 to the original version of the Regulation, subject of Depositary Notification C.N.177.2004.TREATIES-1 dated 4 March 2004

Corrigendum 1 to Revision 1 of the Regulation, subject of Depositary Notification

C.N.1271.2005.TREATIES-1 dated 21 December 2005 (French only)

Supplement 7 to the original version of the Regulation - Date of entry into force: 4 July 2006
Supplement 8 to the original version of the Regulation - Date of entry into force: 10 October 2006
Supplement 9 to the original version of the Regulation - Date of entry into force: 2 February 2007
Supplement 10 to the original version of the Regulation - Date of entry into force: 18 June 2007
Supplement 11 to the original version of the Regulation - Date of entry into force: 3 February 2008
Supplement 12 to the original version of the Regulation - Date of entry into force: 11 July 2008

UNIFORM PROVISIONS CONCERNING THE APPROVAL OF DAYTIME RUNNING LAMPS FOR POWER-DRIVEN VEHICLES



UNITED NATIONS

Agreement Concerning the Adoption of Uniform Conditions of Approval and Reciprocal Recognition of Approval for Motor Vehicle Equipment and Parts, done at Geneva on 20 March 1958.

^{*}/ Former title of the Agreement:

Regulation No. 87

UNIFORM PROVISIONS CONCERNING THE APPROVAL OF DAYTIME RUNNING LAMPS FOR POWER-DRIVEN VEHICLES

CONTENTS

REC	GULATION
1.	Scope
2.	Definitions
3.	Application for approval
4.	Markings 6
5.	Approval
6.	General specifications 10
7.	Intensity of light
8.	Illuminating surface
9.	Colour of light
10.	Test procedure
11.	Heat resistance test
12.	Modifications of a type of daytime running lamp and extension of approval
13.	Conformity of production
14.	Penalties for non-conformity of production
15.	Production definitely discontinued
16.	Names and addresses of Technical Services responsible for conducting approval tests, and of Administrative Departments

E/ECE/324 E/ECE/TRANS/505 Regulation No. 87 page 4 Rev.1/Add.86/Rev.2

CONTENTS (continued)

ANNEXES

<u>Annex 1</u> - Communication concerning the approval or refusal or extension or withdrawal of approval or production definitely discontinued of a type of daytime running lamp, pursuant to Regulation No. 87

Annex 2: - Example of arrangement of the approval mark

<u>Annex 3</u>: - Photometric measurements

<u>Annex 4</u>: - Colour of light – Trichromatic coordinates

<u>Annex 5</u> - Minimum requirements for conformity of production control procedures

<u>Annex 6</u> - Minimum requirements for sampling by an inspector

Annex 7 - Minimum angles required for light distribution in space

1. SCOPE

This Regulation applies to daytime running lamps for vehicles of category M, N and T 1/.

2. DEFINITIONS

For the purpose of this Regulation:

- 2.1. "<u>Daytime running lamp</u>" means a lamp facing in a forward direction used to make the vehicle more easily visible when driving during daytime;
- 2.2. The definitions given in Regulation No. 48 and its series of amendments in force at the time of application for type approval shall apply to this Regulation;
- 2.3. "<u>Daytime running lamps of different types</u>" means lamps which differ in such essential respects as:
 - (a) the trade name or mark;
 - (b) the characteristics of the optical system, (levels of intensity, light distribution angles, category of filament lamp, light source module, etc.);

A change of the colour of the filament lamp or the colour of any filter does not constitute a change of type.

- 2.4. References made in this Regulation to standard (étalon) filament lamp(s) and to Regulation No. 37 shall refer to Regulation No. 37 and its series of amendments in force at the time of application for type approval.
- APPLICATION FOR APPROVAL
- 3.1. The application for approval shall be transmitted by the holder of the trade name or mark or his duly accredited representative.

At the choice of the applicant, it will specify that the device may be installed on the vehicle with different inclinations of the reference axis in respect to the vehicle reference planes and to the ground or rotate around its reference axis; these different conditions of installation shall be indicated in the communication form.

- 3.2. For each type of daytime running lamp, the application shall be accompanied by:
- 3.2.1. drawings (three copies) in sufficient detail to permit identification of the type of the daytime running lamp and showing geometrically the position(s) in which the daytime running lamp may be mounted on the vehicle, the axis of observation to be

^{1/} As defined in Annex 7 to the Consolidated Resolution on the Construction of Vehicles (R.E.3), (document TRANS/WP.29/78/Rev.1/Amend.2 as last amended by Amend.4).

taken as the axis of reference in the tests (horizontal angle $H=0^{\circ}$, vertical angle $V=0^{\circ}$) and the point to be taken as the centre of reference in the said tests; and the illuminating surface,

- 3.2.2. a brief technical description stating, in particular, with the exception of lamps with non-replaceable light sources:
 - (a) the category or categories of filament lamp(s) prescribed; this filament lamp category shall be one of those contained in Regulation No. 37 and its series of amendments in force at the time of application for type approval; and/or
 - (b) the light source module specific identification code.
- 3.2.3. two lamps.
- 4. MARKINGS

Daytime running lamps submitted for approval shall,

- 4.1. bear on the lens the trade name or mark of the applicant; this marking must be clearly legible and be indelible,
- 4.2. with the exception of lamps with non-replaceable light sources, bear a clearly legible and indelible marking indicating:
 - (a) the category or categories of filament lamp(s) prescribed; and/or
 - (b) the light source module specific identification code.
- 4.3. in the case of lamps with an electronic light source control gear and/or non-replaceable light sources and/or light source module(s), bear the marking of the rated voltage or range of voltage and rated maximum wattage.
- 4.4. provide adequate space for the approval mark and for the additional symbols prescribed in paragraph 5.2. below; the said space shall be shown in the drawings referred to in paragraph 3.2.1. above.
- 4.5. In the case of lamps with light source module(s), the light source module(s) shall bear:
- 4.5.1. the trade name or mark of the applicant; this marking must be clearly legible and indelible;
- 4.5.2. the specific identification code of the module; this marking must be clearly legible and indelible.

This specific identification code shall comprise the starting letters "MD" for "MODULE" followed by the approval marking without the circle as prescribed in paragraph 5.2.1.1. below; this specific identification code shall be shown in the drawings mentioned in paragraph 3.2.1. above. The approval marking does not

have to be the same as the one on the lamp in which the module is used, but both markings shall be from the same applicant.

- 4.5.3. the marking of the rated voltage and rated wattage.
- 4.6. Lamps operating at voltages other than the nominal rated voltages of 6 V, 12 V or 24 V respectively, by the application of an electronic light source control gear being not part of the lamp, must also bear a marking denoting the rated secondary design voltage.
- 4.7. An electronic light source control gear being part of the lamp but not included into the lamp body shall bear the name of the manufacturer and its identification number.
- 5. APPROVAL
- 5.1. General
- 5.1.1. If the two lamps which are submitted in pursuance of paragraph 3.2.3. above satisfy the requirements to this Regulation, approval shall be granted.
- 5.1.2. Where grouped, combined or reciprocally incorporated lamps have been found to comply with the requirements of several Regulations annexed to the 1958 Agreement, a single international approval mark may be applied provided that such lamps are not grouped, combined or reciprocally incorporated with a lamp or lamps not satisfying any one of these Regulations.
- 5.1.3. An approval number shall be assigned to each type approved. Its first two digits (at present 00 for the Regulation in its original form) shall indicate the series of amendments incorporating the most recent major technical amendments made to the Regulation at the time of issue of the approval. The same Contracting Party shall not assign this number to another type of lamp covered by this Regulation.
- 5.1.4. Notice of approval or of extension or refusal or withdrawal of approval or production definitely discontinued of a type of lamp pursuant to this Regulation shall be communicated to the Parties to the Agreement which apply this Regulation, by means of a form conforming to the model in Annex 1 to this Regulation.
- 5.1.5. Every lamp conforming to a type approved under this Regulation shall bear, in the space referred to in paragraphs 4.4. above, an approval mark as described in paragraphs 5.2. and 5.3. below.
- 5.1.6. The mark and symbols mentioned in paragraph 5.2. shall be indelible and clearly legible even when the lamp is mounted on the vehicle.

E/ECE/324 E/ECE/TRANS/505 Regulation No. 87 page 8

5.2. <u>Composition of the approval mark</u>

The approval mark shall consist of:

- 5.2.1. an international approval marking, comprising:
- 5.2.1.1. a circle surrounding the letter "E" followed by the distinguishing number of the country which has granted the approval 2/,
- 5.2.1.2. an approval number,
- 5.2.2. the additional symbol "RL".
- 5.2.3. The two digits of the approval number which indicate the series of amendments in force at the time of issue of the approval, may be marked close to the above additional symbols.
- 5.3. Arrangement of the approval mark

5.3.1. <u>Independent lamps</u>

Annex 2, Figure 1, to this Regulation gives an example of arrangement of the approval mark with the above-mentioned additional symbols.

_

¹ for Germany, 2 for France, 3 for Italy, 4 for the Netherlands, 5 for Sweden, 6 for Belgium, 7 for Hungary, 8 for the Czech Republic, 9 for Spain, 10 for Serbia, 11 for the United Kingdom, 12 for Austria, 13 for Luxembourg, 14 for Switzerland, 15 (vacant), 16 for Norway, 17 for Finland, 18 for Denmark, 19 for Romania, 20 for Poland, 21 for Portugal, 22 for the Russian Federation, 23 for Greece, 24 for Ireland, 25 for Croatia, 26 for Slovenia, 27 for Slovakia, 28 for Belarus, 29 for Estonia, 30 (vacant), 31 for Bosnia and Herzegovina, 32 for Latvia, 33 (vacant), 34 for Bulgaria, 35 (vacant), 36 for Lithuania, 37 for Turkey, 38 (vacant), 39 for Azerbaijan, 40 for The former Yugoslav Republic of Macedonia, 41 (vacant), 42 for the European Community (Approvals are granted by its Member States using their respective ECE symbol), 43 for Japan, 44 (vacant), 45 for Australia, 46 for Ukraine, 47 for South Africa, 48 for New Zealand, 49 for Cyprus, 50 for Malta, 51 for the Republic of Korea, 52 for Malaysia, 53 for Thailand, 54 and 55 (vacant), 56 for Montenegro, 57 (vacant) and 58 for Tunisia. Subsequent numbers shall be assigned to other countries in the chronological order in which they ratify or accede to the Agreement Concerning the Adoption of Uniform Technical Prescriptions for Wheeled Vehicles, Equipment and Parts which can be Fitted and/or be Used on Wheeled Vehicles and the Conditions for Reciprocal Recognition of Approvals Granted on the Basis of these Prescriptions, and the numbers thus assigned shall be communicated by the Secretary-General of the United Nations to the Contracting Parties to the Agreement.

- 5.3.2. <u>Grouped, combined or reciprocally incorporated lamps</u>
- 5.3.2.1. Where grouped, combined or reciprocally incorporated lamps have been found to comply with the requirements of several Regulations, a single international approval mark may be affixed, consisting of a circle surrounding the letter "E" followed by the distinguishing number of the country which has granted the approval, and an approval number. This approval mark may be located anywhere on the grouped, combined or reciprocally incorporated lamps, provided that:
- 5.3.2.1.1. it is visible after their installation.
- 5.3.2.1.2. no part of the grouped, combined or reciprocally incorporated lamps that transmits light can be removed without at the same time removing the approval mark.
- 5.3.2.2. The identification symbol for each lamp appropriate to each Regulation under which approval has been granted, together with the corresponding series of amendments incorporating the most recent major technical amendments to the Regulation at the time of issue of the approval and, if necessary, the required arrow shall be marked:
- 5.3.2.2.1. either on the appropriate illuminating surface,
- 5.3.2.2.2. or in a group, in such a way that each of the grouped, combined or reciprocally incorporated lamps may be clearly identified.
- 5.3.2.3. The size of the components of a single approval mark shall not be less than the minimum size required for the smallest of the individual marks by the Regulation under which approval has been granted.
- 5.3.2.4. An approval number shall be assigned to each type approved. The same Contracting Party may not assign the same number to another type of grouped, combined or reciprocally incorporated lamps covered by this Regulation.
- 5.3.2.5. Annex 2, Figure 2, to this Regulation gives examples of arrangements of approval marks for grouped, combined or reciprocally incorporated lamps with all the abovementioned additional symbols.
- 5.3.3. <u>Lamps reciprocally incorporated with other lamps, of which the lens may also be used for other types of devices</u>

The provisions laid down in paragraph 5.3.2. above are applicable.

5.3.3.1. In addition, where the same lens is used, the latter may bear the different approval marks relating to the different types of headlamps or units of lamps, provided that the main body of the device, even if it cannot be separated from the lens, also

comprises the space described in paragraph 4.4. above and bears the approval marks of the actual functions.

If different types of devices comprise the same main body, the latter may bear the different approval marks.

- 5.3.3.2. Annex 2, Figure 3, to this Regulation gives examples of arrangements of approval marks relating to the above case.
- 6. GENERAL SPECIFICATIONS
- 6.1. Each lamp shall conform to the specifications set forth in the paragraphs below.
- 6.2. Daytime running lamps shall be so designed and constructed that in normal use, despite the vibration to which they may then be subjected, they continue to function satisfactorily and retain the characteristics prescribed by this Regulation.
- 6.3. Daytime running lamps, which are reciprocally incorporated with another function, using a common light source, and designed to operate permanently with an electronic light source control gear to regulate the intensity of the light emitted, are permitted.
- 6.4. Light source module
- 6.4.1. The design of the light source module(s) shall be such that even in darkness the light source module(s) can be fitted in no other position, but the correct one.
- 6.4.2. The light source module(s) shall be tamperproof.
- 6.5. In the case of replaceable filament lamp(s):
- 6.5.1. Any category or categories of filament lamp(s) approved according to Regulation No. 37 may be used, provided that no restriction on the use is made in Regulation No. 37 and its series of amendments in force at the time of application for type approval.
- 6.5.2. The design of the device shall be such that the filament lamp can be fixed in no other position but the correct one.
- 6.5.3. The filament lamp holder shall conform to the characteristics given in IEC Publication 60061. The holder data sheet relevant to the category of filament lamp used, applies.

7. INTENSITY OF LIGHT

- 7.1. The luminous intensity of the light emitted by each lamp shall not be less than 400 cd in the axis of reference.
- 7.2. Outside the reference axis and within the angular fields defined in the arrangement diagram in Annex 7 to this Regulation, the intensity of the light emitted by each lamp must:
- 7.2.1. In each direction corresponding to the points in the table of standard light distribution reproduced in Annex 3 to this Regulation, be not less than the minimum specified in paragraph 7.1. above, multiplied by the percentage specified in the said table of the direction in question, and
- 7.2.2. not exceed 1,200 cd in any direction the lamp is visible.
- 7.3. Moreover, throughout the field defined in the diagram in Annex 7, the intensity of the light emitted must not be less than 1.0 cd.
- 7.4. In the case of a lamp containing more than one light source the lamp shall comply with the minimum intensity required when any one light source has failed and when all light sources are illuminated the maximum intensity shall not be exceeded.

A group of light sources, wired so that the failure of any one of them causes all of them to stop emitting light, shall be considered to be one light source.

8. APPARENT SURFACE

The area of the apparent surface in the direction of the axis of reference of the lamp shall be not less than 25 cm² and not more than 200 cm².

9. COLOUR OF LIGHT

The colour of the light shall be white. It shall be measured under the conditions as prescribed in paragraph 10. below.

The colour must be within the limits of the trichromatic co-ordinates prescribed in Annex 4 to this Regulation.

10. TEST PROCEDURE

10.1. All measurements, photometric and colorimetric, shall be made with a colourless standard filament lamp of the category prescribed for the device, the supply voltage being so regulated as to produce the reference luminous flux required for that category of lamp, when not supplied by an electronic light source control gear.

- 10.2. In the case of a system that uses an electronic light source control gear being part of the lamp 3/, all measurements, photometric and colorimetric, shall be made applying at the input terminals of the lamp a voltage of 6.75 V, 13.5 V or 28.0 V respectively.
- 10.3. In the case of a system that uses an electronic light source control gear not being part of the lamp the voltage declared by the manufacturer shall be applied to the input terminals of the lamp. The test laboratory shall require from the manufacturer the light source control gear needed to supply the light source and the applicable functions.

The voltage to be applied to the lamp shall be noted in the communication form in Annex 1 of this Regulation.

- 10.4. For any lamp except those equipped with filament lamps, the luminous intensities, measured after one minute and after 30 minutes of operation, shall comply with the minimum and maximum requirements. The luminous intensity distribution after one minute of operation can be calculated from the luminous intensity distribution after 30 minutes of operation by applying at each test point the ratio of luminous intensities measured at HV after one minute and after 30 minutes of operation.
- 10.5. The limits of the apparent surface in the direction of the reference axis of a light-signalling device shall be determined.

11. HEAT RESISTANCE TEST

- 11.1. The lamp must be subjected to a one-hour test of continuous operation following a warm-up period of 20 minutes. The ambient temperature shall be 23°C± 5°. The filament lamp used shall be a filament lamp of the category specified for the lamp, and shall be supplied with a current at a voltage such that it gives the specified average power at the corresponding test voltage. However, for lamps equipped with non-replaceable light sources (filament lamps and other), the test shall be made with the light sources present in the lamp, in accordance with paragraph 10.2. of this Regulation.
- 11.2. Where only the maximum power is specified, the test shall be carried out by regulating the voltage to obtain a power equal to 90 per cent of the specified power. The specified average or maximum power referred to above shall in all cases be chosen from the voltage range of 6, 12 or 24 V at which it reaches the highest value; for lamps equipped with non-replaceable light sources (filament lamps and other) the test conditions set in paragraph 10.2. of this Regulation shall be applied.

^{3/} For the purpose of this Regulation, "being part of the lamp" means to be physically included in the lamp body or to be external, separated or not, from the lamp body but supplied by the lamp manufacturer as part of the lamp system.

- 11.3. After the lamp has been stabilized at the ambient temperature, no distortion, deformation, cracking or colour modification shall be perceptible. In case of doubt the intensity of light according to paragraph 7. above shall be measured. At that measurement the values shall reach at least 90 per cent of the values obtained before the heat resistance test on the same device.
- 12. MODIFICATIONS OF A TYPE OF DAYTIME RUNNING LAMP AND EXTENSION OF APPROVAL
- 12.1. Every modification of the type of lamp shall be notified to the Administrative Departments which approved the type of lamp. The department may then either:
- 12.1.1. Consider that the modifications made are unlikely to have an appreciable adverse effect and that in any case the lamp still complies with the requirements; or
- 12.1.2. Require a further test report from the technical service responsible for conducting the tests.
- 12.2. Confirmation or refusal of approval, specifying the alterations shall be communicated by the procedure specified in paragraph 5.1.4. above to the Parties to the Agreement applying this Regulation.
- 12.3. The Competent Authority issuing the extension of approval shall assign a series number for such an extension and inform thereof the other Parties to the Agreement applying this Regulation by means of a communication form conforming to the model in Annex 1 to this Regulation.

13. CONFORMITY OF PRODUCTION

The conformity of production procedures shall comply with those set out in the Agreement, Appendix 2 (E/ECE/324-E/ECE/TRANS/505/Rev.2), with the following requirements:

- 13.1. Lamps approved under this Regulation shall be so manufactured as to conform to the type approved by meeting the requirements set forth in paragraphs 6., 7., 8. and 9. above.
- 13.2. The minimum requirements for conformity of production control procedures set forth in Annex 5 to this Regulation shall be complied with.
- 13.3. The minimum requirements for sampling by an inspector set forth in Annex 8 to this Regulation shall be complied with.

E/ECE/324 E/ECE/TRANS/505 } Rev.1/Add.86/Rev.2 Regulation No. 87 page 14

13.4. The authority which has granted type approval may at any time verify the conformity control methods applied in each production facility. The normal frequency of these verifications shall be once every two years.

14. PENALTIES FOR NON-CONFORMITY OF PRODUCTION

- 14.1. The approval granted in respect of a type of daytime running lamp pursuant to this Regulation may be withdrawn if the requirements are not complied with or if a daytime running lamp bearing the approval mark does not conform to the type approved.
- 14.2. If a Party to the Agreement applying this Regulation withdraws an approval it has previously granted, it shall forthwith so notify the other Contracting Parties applying this Regulation by means of a communication form conforming to the model in Annex 1 to this Regulation.

15. PRODUCTION DEFINITELY DISCONTINUED

If the holder of the approval completely ceases to manufacture a type of daytime running lamp approved in accordance with this Regulation, he shall so inform the authority which granted the approval. Upon receiving the relevant communication, that authority shall inform thereof the other Parties to the Agreement applying this Regulation by means of a communication form conforming to the model in Annex 1 to this Regulation.

16. NAMES AND ADDRESSES OF TECHNICAL SERVICES RESPONSIBLE FOR CONDUCTING APPROVAL TESTS AND OF ADMINISTRATIVE DEPARTMENTS

The Parties to the Agreement applying this Regulation shall communicate to the United Nations Secretariat the names and addresses of the Technical Services responsible for conducting approval tests and of the Administrative Departments which grant approval and to which forms certifying approval or extension or refusal or withdrawal of approval, or production definitely discontinued, issued in other countries, are to be sent.

E/ECE/324 E/ECE/TRANS/505 } Rev.1/Add.86/Rev.2 Regulation No. 87 page 15 Annex 1

Annex 1

COMMUNICATION

(Maximum format: A4 (210 x 297 mm))

(issued by :	Name of administration:
cond	cerning: <u>2</u> /	APPROVAL GR APPROVAL EX APPROVAL RE APPROVAL WI PRODUCTION I	TENDED FUSED	INUED
of a	type of daytim	ne running lamp pur	rsuant to Regulation No. 8	37
App	oroval No			Extension No
1.	Trade name	or mark of the device	ce:	
2.		• •		
3.		r's name and addre	ss:	
4.		, name and address	of the manufacturer's rep	resentative:
5.				
6.	Technical Se	rvice responsible fo	or conducting approval tes	sts:
7.				
8.	Number of te	est report issued by	that service:	

E/ECE/324 E/ECE/TRANS/505	} Rev.1/Add.86/Rev.2
Regulation No. 87	
page 16	
Annex 1	

9.	Concise description: By category of lamp: Number, category and kind of light source(s): 3/
	Voltage and wattage:
	Application of an electronic light source control gear: (a) being part of the lamp yes/no 2/ (b) being not part of the lamp yes/no 2/
	Input voltage supplied by an electronic light source control gear:
	Electronic light source control gear manufacturer and identification number (when the light source control gear is part of the lamp but is not included into the lamp body):
10.	Position of the approval mark:
11.	Reason (s) for extension (if applicable):
12.	Approval granted/refused/extended/withdrawn: 2/
13.	Place:
14.	Date:
15.	Signature:
16.	The following documents, bearing the approval number shown above, are available on request:

 $[\]underline{1}$ / Distinguishing number of the country which has granted/extended/refused/withdrawn approval (see approval provisions in the Regulation).

^{2/} Strike out what does not apply.

 $[\]underline{3/}$ For daytime running lamps with non-replaceable light sources indicate the number and total wattage of the light sources used.

E/ECE/324
E/ECE/TRANS/505
Regulation No. 87
page 17
Annex 2
Rev.1/Add.86/Rev.2

Annex 2 EXAMPLE OF ARRANGEMENT OF THE APPROVAL MARK

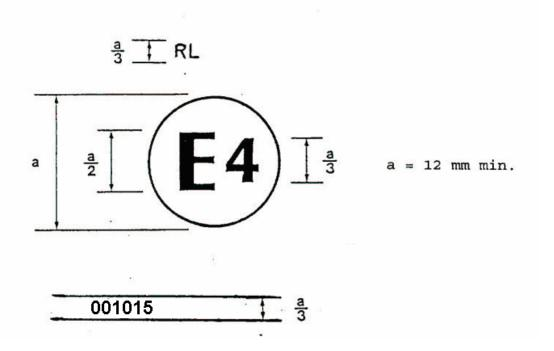


Figure 1

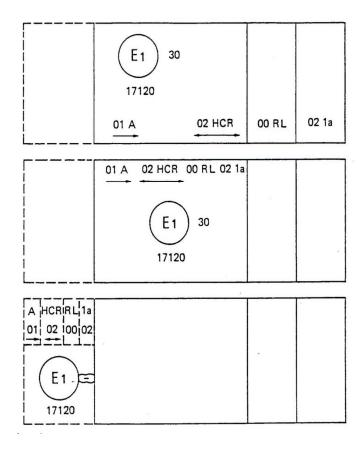
The daytime running lamp bearing the approval mark shown above has been approved in the Netherlands (E4) under number 001015. The approval number indicates that the approval was granted according to the requirements of this Regulation in its original (unamended) form.

<u>Note</u>: The approval number and the additional symbol must be placed close to the circle and either above or below the "E" or to the left or right of that letter. The digits of the approval number must be on the same side of the "E" and face the same direction. The use of roman numerals as approval numbers should be avoided so as to prevent any confusion with other symbols.

Examples of possible markings for grouped lamps situated at the front of the vehicle

Figure2

The vertical and horizontal lines schematize the shape of the lighting device. These are not part of the approval mark.



<u>Note</u>: The three examples shown above correspond to a lighting device bearing an approval mark relating to:

A front position lamp approved in accordance with the 01 series of amendments to Regulation No. 7;

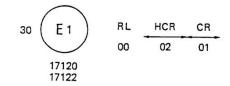
A headlamp with a passing beam designed for right-hand and left-hand traffic and a driving beam with a maximum intensity comprised between 86,250 and 101,250 candelas, approved in accordance with the 02 series of amendments to Regulation No. 8;

A daytime running lamp approved in accordance with Regulation No. 87 in its original form;

<u>A front direction indicator lamp</u> of category la approved in accordance with the 02 series of amendments to Regulation No. 6.

Lamp reciprocally incorporated with a headlamp

Figure 3



The above example corresponds to the marking of a lens intended to be used in different types of headlamps, namely:

either:

a headlamp with a passing beam designed for right-hand and left-hand traffic and a driving beam with a maximum intensity comprised between 86,250 and 101,250 candelas, approved in Germany (E1) in accordance with the requirements of Regulation No. 8 as amended by the 02 series of amendments,

which is reciprocally incorporated with

a daytime running lamp approved in accordance with Regulation No. 87 in its original form;

or:

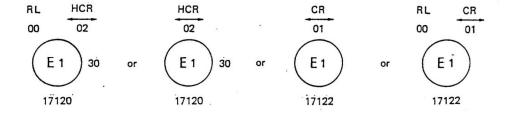
a headlamp with a passing beam designed for right-hand and left-hand traffic and a driving beam, approved in Germany (E1) in accordance with the requirements of Regulation No. 1 as amended by 01 series of amendments,

which is reciprocally incorporated with

the same daytime running lamp as above;

or even: either of the above-mentioned headlamps approved as a single lamp.

The main body of the headlamp shall bear the only valid approval number, for instance:



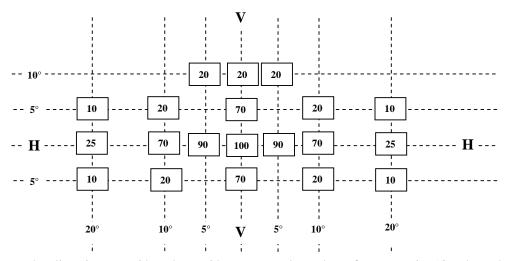
Annex 3

PHOTOMETRIC MEASUREMENTS

- 1. When photometric measurements are taken, stray reflections shall be avoided by appropriate masking.
- 2. In the event that the results of measurements are challenged, measurements shall be taken in such way as to meet the following requirements:
- 2.1. the distance of measurement shall be such that the law of the inverse of the square of the distance is applicable:
- 2.2. the measuring equipment shall be such that the angle subtended by the receiver from the reference centre of the light is between 10' and 1°:
- 2.3. the intensity requirement for a particular direction of observation shall be satisfied if the required intensity is obtained in a direction deviating by not more than one-quarter of a degree from the direction of observation.
- 3. In the case where the daytime running lamp may be installed on the vehicle in more than one or in a field of different positions the photometric measurements shall be repeated for each position or for the extreme positions in the field of the reference axis specified by the manufacturer.
- 4. Photometric measurement of lamps
 - The photometric performance shall be checked:
- 4.1. For non-replaceable light sources (filament lamps or other):
 - with the light sources present in the lamp, in accordance with paragraph 10. of this Regulation.
- 4.2. For replaceable filament lamps:

when equipped with filament lamps at 6.75 V, 13.5 V or 28.0 V the luminous intensity values produced shall be corrected. The correction factor is the ratio between the reference luminous flux and the mean value of the luminous flux found at the voltage applied (6.75 V, 13.5 V or 28.0 V). The actual luminous fluxes of each filament lamp used shall not deviate more than ± 5 per cent from the mean value. Alternatively a standard filament lamp may be used in turn, in each of the individual positions, operated at its reference flux, the individual measurements in each position being added together.

- 4.3. For any daytime running lamp except those equipped with filament lamp(s), the luminous intensities, measured after one minute and after 30 minutes of operation, shall comply with the minimum and maximum requirements. The luminous intensity distribution after one minute of operation can be calculated from the luminous intensity distribution after 30 minutes of operation by applying at each test point the ratio of luminous intensities measured at HV after one minute and after 30 minutes of operation.
- 5. <u>Table of standard light distribution</u>



- 5.1. The direction $H=0^\circ$ and $V=0^\circ$ corresponds to the reference axis. (On the vehicle, it is horizontal, parallel to the median longitudinal plane of the vehicle and oriented in the required direction of visibility). It passes through the centre of reference. The values shown in the table give, for the various directions of measurement, the minimum intensities as a percentage of the minimum required in the axis for each lamp (in the direction $H=0^\circ$ and $V=0^\circ$).
- 5.2. Within the field of light distribution of paragraph 3. above schematically shown as a grid, the light pattern should be substantially uniform, i.e. in so far as the light intensity in each direction of a part of the field formed by the gird lines shall meet at least the lowest minimum value being shown on the gird lines surrounding the questioned direction as a percentage.

Figure 4
Light source modules

MD E3 17325

The light source module bearing the identification code shown above has been approved together with a lamp approved in Italy (E3) under approval number 17325.

E/ECE/324 E/ECE/TRANS/505 Regulation No. 87 page 22 Annex 4

Rev.1/Add.86/Rev.2

Annex 4

COLOUR OF LIGHT

TRICHROMATIC COORDINATES

WHITE

Limit towards blue Limit towards yellow	$\begin{array}{l} X \geq 0.310 \\ X \leq 0.500 \end{array}$	
Limit towards green	$(Y \le 0.150 + 0.640 X)$ $(Y \le 0.440)$	
Limit towards purple Limit towards red	$\begin{array}{l} Y \geq 0.050 + 0.750 \; X \\ Y \geq 0.382 \end{array}$	
CORNER POINTS	<u>X</u>	<u>Y</u>
	0.310 0.310	0.348 0.283
	0.443	0.382
	0.500	0.382
	0.500	0.440
	0.453	0.440

E/ECE/324 E/ECE/TRANS/505 } Rev.1/Add.86/Rev.2 Regulation No. 87 page 23 Annex 5

Annex 5

MINIMUM REQUIREMENTS FOR CONFORMITY OF PRODUCTION CONTROL PROCEDURES

1. GENERAL

- 1.1. The conformity requirements shall be considered satisfied from a mechanical and geometric standpoint, if the differences do not exceed inevitable manufacturing deviations within the requirements of this Regulation.
- 1.2. With respect to photometric performances, the conformity of mass-produced lamps shall not be contested if, when testing photometric performances of any lamp chosen at random and equipped with a standard filament lamp, or when the lamps are equipped with non-replaceable light sources (filament lamps or other), and when all measurements are made at 6.75 V, 13.5 V or 28.0 V respectively:
- 1.2.1. no measured value deviates unfavourably by more than 20 per cent from the values prescribed in this Regulation.
- 1.2.2. If, in the case of a lamp equipped with a replaceable light source and if results of the test described above do not meet the requirements, tests on lamps shall be repeated using another standard filament lamp.
- 1.3. The chromaticity coordinates shall be complied with when the lamp is equipped with a standard filament lamp, or for lamps equipped with non-replaceable light sources (filament lamps or other), when the colorimetric characteristics are verified with the light source present in the lamp.

2. MINIMUM REQUIREMENTS FOR VERIFICATION OF CONFORMITY BY THE MANUFACTURER

For each type of lamp the holder of the approval mark shall carry out at least the following tests, at appropriate intervals. The tests shall be carried out in accordance with the provisions of this Regulation.

If any sampling shows non-conformity with regard to the type of test concerned, further samples shall be taken and tested. The manufacturer shall take steps to ensure the conformity of the production concerned.

E/ECE/324 E/ECE/TRANS/505 Regulation No. 87 page 24 Annex 5

2.1. Nature of tests

Tests of conformity in this Regulation shall cover the photometric and colorimetric characteristics.

2.2. Methods used in tests

- 2.2.1. Tests shall generally be carried out in accordance with the methods set out in this Regulation.
- 2.2.2. In any test of conformity carried out by the manufacturer, equivalent methods may be used with the consent of the Competent Authority responsible for approval tests. The manufacturer is responsible for proving that the applied methods are equivalent to those laid down in this Regulation.
- 2.2.3. The application of paragraphs 2.2.1. and 2.2.2. requires regular calibration of test apparatus and its correlation with measurements made by a Competent Authority.
- 2.2.4. In all cases the reference methods shall be those of this Regulation, particularly for the purpose of administrative verification and sampling.

2.3. Nature of sampling

Samples of lamps shall be selected at random from the production of a uniform batch. A uniform batch means a set of lamps of the same type, defined according to the production methods of the manufacturer.

The assessment shall in general cover series production from individual factories. However, a manufacturer may group together records concerning the same type from several factories, provided these operate under the same quality system and quality management.

2.4. <u>Measured and recorded photometric characteristics</u>

The sampled lamp shall be subjected to photometric measurements for the minimum values at the points listed in Annex 3 and the chromaticity coordinates listed in Annex 4, provided for in the Regulation.

2.5. <u>Criteria governing acceptability</u>

The manufacturer is responsible for carrying out a statistical study of the test results and for defining, in agreement with the Competent Authority, criteria governing the acceptability of his products in order to meet the specifications laid down for verification of conformity of products in paragraph 13.1. of this Regulation.

E/ECE/324 E/ECE/TRANS/505 } Rev.1/Add.86/Rev.2 Regulation No. 87 page 25 Annex 5

The criteria governing the acceptability shall be such that, with a confidence level of 95 per cent, the minimum probability of passing a spot check in accordance with Annex 6 (first sampling) would be 0.95.

Annex 6

MINIMUM REQUIREMENTS FOR SAMPLING BY AN INSPECTOR

1. GENERAL

- 1.1. The conformity requirements shall be considered satisfied from a mechanical and a geometric standpoint, in accordance with the requirements of this Regulation, if any, if the differences do not exceed inevitable manufacturing deviations.
- 1.2. With respect to photometric performance, the conformity of mass-produced lamps shall not be contested if, when testing photometric performances of any lamp chosen at random and equipped with a standard filament lamp, or when the lamps are equipped with non-replaceable light sources (filament lamps or other), and when all measurements are made at 6.75 V, 13.5 V or 28.0 V respectively:
- 1.2.1. no measured value deviates unfavourably by more than 20 per cent from the values prescribed in this Regulation.
- 1.2.2. If, in the case of a lamp equipped with a replaceable light source and if results of the test described above do not meet the requirements, tests on lamps shall be repeated using another standard filament lamp.
- 1.2.3. Lamps with apparent defects are disregarded.
- 1.3. The chromaticity coordinates shall be complied with when the lamp is equipped with a standard filament lamp, or for lamps equipped with non-replaceable light sources (filament lamps or other), when the colorimetric characteristics are verified with the light source present in the lamp.

2. FIRST SAMPLING

In the first sampling four lamps are selected at random. The first sample of two is marked A, the second sample of two is marked B.

2.1. The conformity is not contested

2.1.1. Following the sampling procedure shown in Figure 1 of this annex the conformity of mass-produced lamps shall not be contested if the deviation of the measured values of the lamps in the unfavourable directions are:

E/ECE/324 E/ECE/TRANS/505 } Rev.1/Add.86/Rev.2 Regulation No. 87 page 27 Annex 6

2.1.1.1. sample A

A1:	one lamp	0 per cent
	one lamp not more than	20 per cent

A2: both lamps more than 0 per cent but not more than 20 per cent

go to sample B

2.1.1.2. sample B

B1: both lamps 0 per cent

2.1.2. or, if the conditions of paragraph 1.2.2. for sample A are fulfilled.

2.2. The conformity is contested

2.2.1. Following the sampling procedure shown in Figure 1 of this annex the conformity of mass-produced lamps shall be contested and the manufacturer requested to make his production meet the requirements (alignment) if the deviations of the measured values of the lamps are:

2.2.1.1. sample A

A3:	one lamp not more than	20 per cent
	one lamp more than	20 per cent
	but not more than	30 per cent

2.2.1.2. sample B

B2:	in the case of A2	
	one lamp more than	0 per cent
	but not more than	20 per cent
	one lamp not more than	20 per cent

B3: in the case of A2 one lamp 0 per cent one lamp more than 20 per cent but not more than 30 per cent

2.2.2. or, if the conditions of paragraph 1.2.2. for sample A are not fulfilled.

E/ECE/324 E/ECE/TRANS/505 Regulation No. 87 page 28 Annex 6

2.3. Approval withdrawn

Conformity shall be contested and paragraph 14. applied if, following the sampling procedure in Figure 1 of this annex, the deviations of the measured values of the lamps are:

2.3.1. sample A

A4:	one lamp not more than	20 per c	ent
	one lamp more than	30 per c	ent

A5: both lamps more than 20 per cent

2.3.2. sample B

B4:	in the case of A2	
	one lamp more than	0 per cent
	but not more than	20 per cent
	one lamp more than	20 per cent

B5: in the case of A2

both lamps more than 20 per cent

B6: in the case of A2

one lamp 0 per cent one lamp more than 30 per cent

2.3.3. or, if the conditions of paragraph 1.2.2. for samples A and B are not fulfilled.

3. REPEATED SAMPLING

In the cases of A3, B2, B3 a repeated sampling, third sample C of two lamps and fourth sample D of two lamps, selected from stock manufactured after alignment, is necessary within two months' time after the notification.

3.1. The conformity is not contested

3.1.1. Following the sampling procedure shown in Figure 1 of this annex the conformity of mass-produced lamps shall not be contested if the deviations of the measured values of the lamps are:

E/ECE/324 E/ECE/TRANS/505 } Rev.1/Add.86/Rev.2 Regulation No. 87 page 29 Annex 6

3.1.1.1. sample C

C1: one lamp 0 per cent one lamp not more than 20 per cent

C2: both lamps more than 0 per cent but not more than 20 per cent

go to sample D

3.1.1.2. sample D

D1: in the case of C2

both lamps 0 per cent

3.1.2. or, if the conditions of paragraph 1.2.2. for sample C are fulfilled.

3.2. The conformity is contested

3.2.1. Following the sampling procedure shown in Figure 1 of this annex the conformity of mass-produced lamps shall be contested and the manufacturer requested to make his production meet the requirements (alignment) if the deviations of the measured values of the lamps are:

3.2.1.1. sample D

D2: in the case of C2

one lamp more than 0 per cent but not more than 20 per cent one lamp not more than 20 per cent 20 per cent

3.2.1.2. or, if the conditions of paragraph 1.2.2. for sample C are not fulfilled.

3.3. <u>Approval withdrawn</u>

Conformity shall be contested and paragraph 14. applied if, following the sampling procedure in Figure 1 of this annex, the deviations of the measured values of the lamps are:

3.3.1. sample C

C3:	one lamp not more than	20 per cent
	one lamp more than	20 per cent
C4:	both lamps more than	20 per cent

E/ECE/324 E/ECE/TRANS/505 Regulation No. 87 page 30 Annex 6

3.3.2. sample D

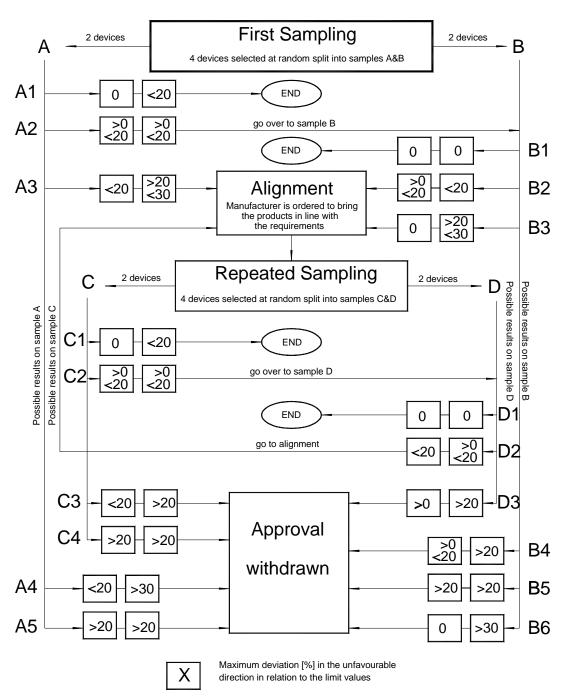
D3: in the case of C2

one lamp 0 or more than 0 per cent one lamp more than 20 per cent

3.3.3. or, if the conditions of paragraph 1.2.2. for samples C and D are not fulfilled.

E/ECE/324 E/ECE/TRANS/505 } Rev.1/Add.86/Rev.2 Regulation No. 87 page 31 Annex 6

Figure 1



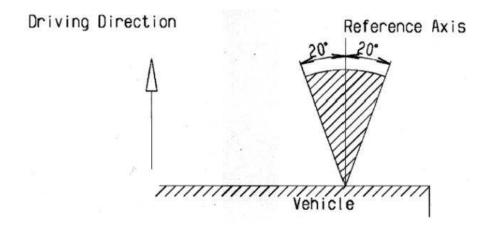
Rev.1/Add.86/Rev.2

Annex 7

MINIMUM ANGLES REQUIRED FOR LIGHT DISTRIBUTION IN SPACE

In all cases, the minimum vertical angles of light distribution in space are 10° above and 5° below the horizontal for DRL devices included in the Regulation.

Minimum horizontal angles of light distribution in space:



- - - - -