



### The ELIPA 2 survey

### The integration pathway for refugees in France

Clément Soulignac
Data Scientist, Insee, French Ministerial Statistical Service on Immigration, Directorate
General for Foreign Nationals in France

Geneva, 6 May 2024







# Objectives

**Comparison between refugees and others** 



### Refugees and non-refugees



• 17 % of newcomers (excluding student residence permit) are refugees

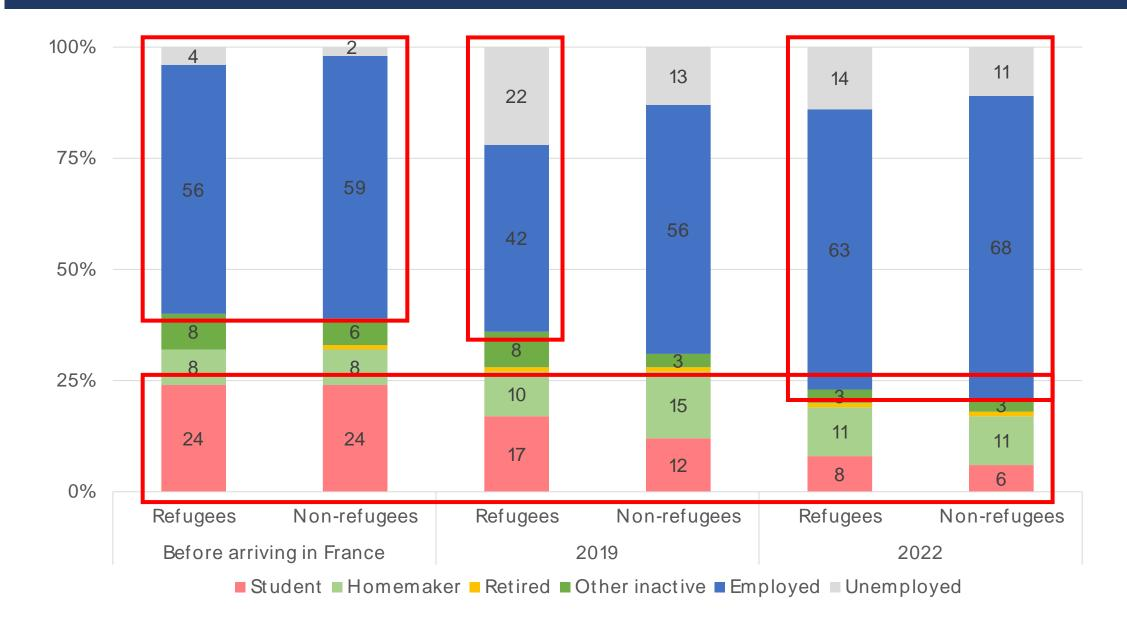
No existing source allow to analyse the integration pathway for refugees in France

- In contrast to non-refugees
  - Significant disruption to their residential and professional situations
  - More precarious situations
  - Less likely to hold a management position or to become property owner



# **Activity of refugees and non-refugees**









# **ELIPA**

**Longitudinal Survey of the Integration of legal Newcomers** 



### The genesis of ELIPA 2



#### First edition in 2010

- Assess effects of the Reception and Integration Contract (CAI)
- Follow up the integration pathway of newcomers: language, career, housing and social life

#### Needs of a new edition

- Historic rise in immigration following humanitarian crises since 2015
- In 2016, the CAI became the CIR: Republican Integration Contract

> End of 2016, design work started for ELIPA 2



## Who is surveyed?

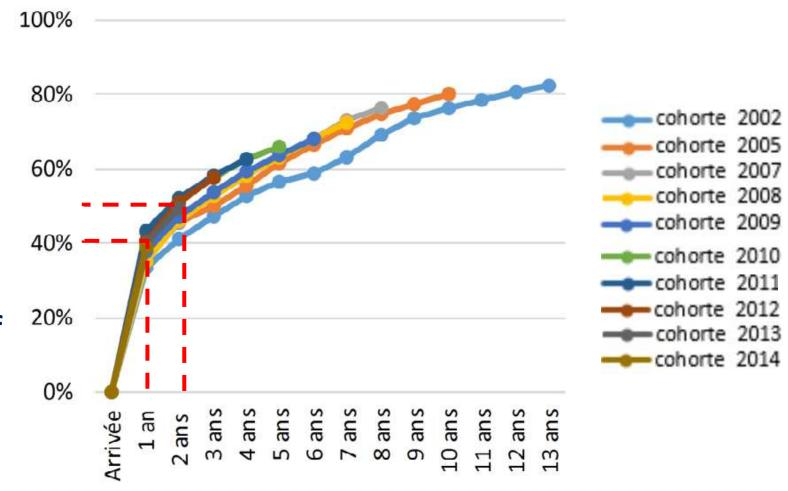


### Students are excluded

 50 % of immigrant students left France 2 years after obtaining their residence permit

➤ Others first residence permit of at least one year delivered in 2018





Source : AGDREF, DSED

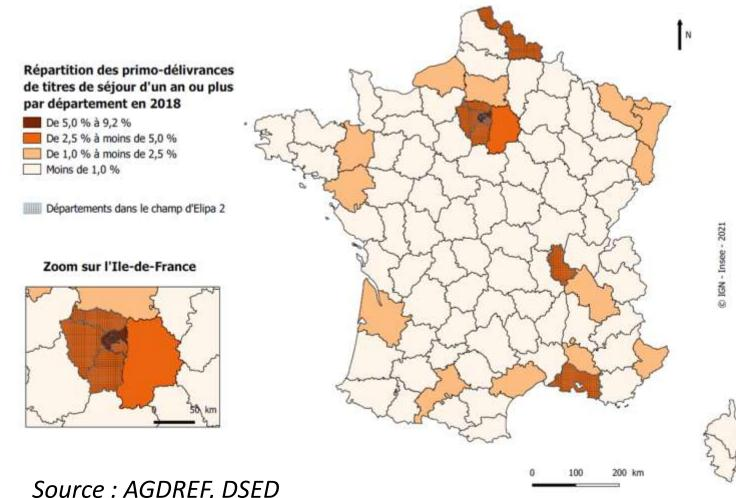


### Where in metropolitan France?



Distribution of first residence permit of at least one year in 2018 by department

- 50 % of newcomers are located in 10 departments
  - All Île-de-France's departments (except for Seine-et-Marne)
  - Nord, Rhône, Bouches-du-Rhône

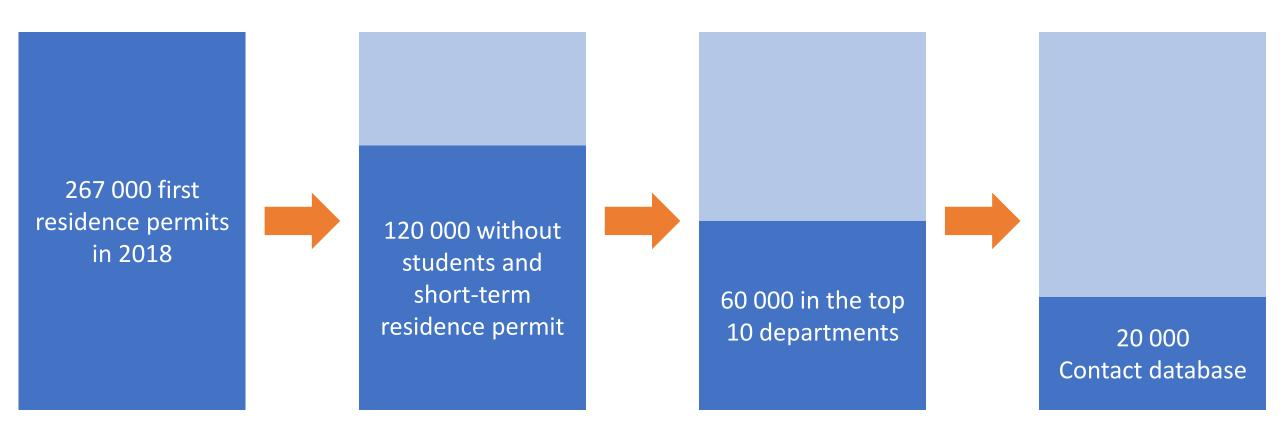


Source : AGDREF, DSED



### Selection of the sample



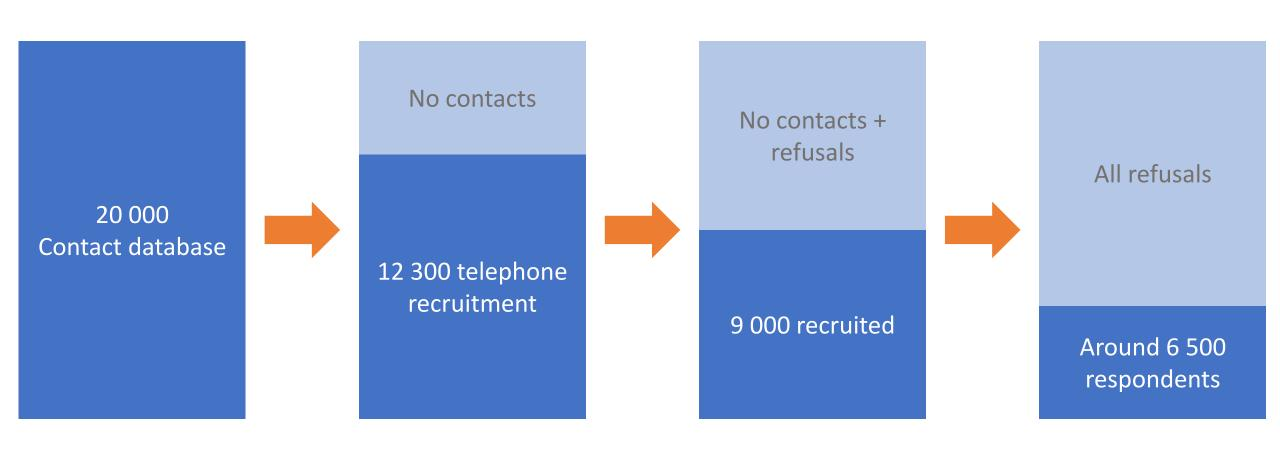


Stratified sample by age, reasons for admission, Francophone nature.



# **Contact phases**







### Three survey waves



#### Waves

- 2019: 6 547 respondents (73 % response rate)
- 2020 : 5 021 respondents (77 % response rate)
- 2022: 4 053 respondents (82 % response rate)

In person interviews: face-to-face Computer Assisted Personal Interviews (CAPI)



# Stay in contact with the respondent



- 1/ Pre-recruitment interview: get approval from the respondent and offer the best possible choice for the interview language
- 2/ Let them choose the place and date of the interview
- 3/ Regularly update contact information
- 4/ Send to them the results of the survey: give concrete meaning to their participation



### Themes of the survey



- Migratory journey and project
- Residence permit's procurement and renewal
- Level of French
- Housing
- Work situation
- Financial resources
- Family life
- Health
- Etc.



### **Publications**



#### Publications

- Insee Références March 2023
- Review of publications January 2024

#### Reference point

AGIR: Global and Individualised Support of Refugees





### The ELIPA 2 survey

\_

### The integration pathway for refugees in France

Thank you for your attention





# **Funding**



- 3,5 million EUR (collection of data)
  - AMIF (Asylum, Migration and Integration Fund): 75 %
  - Ministry of the Interior and Overseas Territories: 25 %

- Survey design and data analysis
  - 3 full-time equivalent positions over 3 years



### Scope of the survey



- Legal definition of a newcomer
  - Residence permit for at least one year
  - Exclude student residence permit

Differ from first-time holders of a residence permit

Students amid newcomers



### Republican Integration Contract (CIR)



- Proposed to all newcomers but not mandatory
  - Increase of the part of signatories amongst newcomers over the years (66 % of refugees in 2018, 80 % in 2023)

- Contract between the State and the refugee
  - The State: provides French language and civic training
  - The refugee: undertakes to take trainings, if required



### Representativeness



#### Departments

- Officially representative of the top 10 departments
- Statistics on the grounds of admission, nationalities and socio-demographic characteristics are similar at national level

#### Reweighting

- Stratified sample after getting contact information 

  too expensive
- Targets numbers of respondents per stratum
- Calibration on administrative data and previous wave
- Work done to limit attrition rate between waves (priority respondent)



### Multimode survey



#### No multimode

- Field studies on refugees in France: reduction in response quality and selection bias (access to a telephone or the Internet)
- High partial non-response rate



### Languages



- 1. French
- 2. Arabic
- 3. English
- 4. Bengali
- 5. Mandarin
- 6. Spanish
- 7. Russian
- 8. Soninke
- 9. Turkish
- 10. Tamil



### **Selection of themes**



#### Scientific committee

- Directorate General for Foreign Nationals in France
- State statistical services
- Researchers
- Associations



### **Equivalents across Europe**



- Not comparable : different scopes and methodologies
  - Sweden
  - Germany
  - United Kingdom



### **ELIPA 1 versus ELIPA 2**



- Change in the refugee population with humanitarian crises
  - Both populations are different
  - ELIPA 1 : only signatories of the CAI